



Application

Winches are used for a wide variation of applications. Different projects often require a different type and amount of winches. Renting a winch can also help you out when you need a temporarily solution during breakdowns or refurbishing of installed winches.

Modes of use

- barge mooring
- hoisting operations
- temporarily replacement during winch breakdown or overhaul
- tugger applications.

Available services

- connection materials
- onsite service engineer
- hydraulic hose rental.

The technology innovator.



Hydraulic winch 250

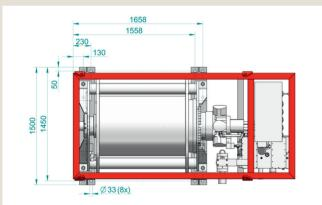
Technical specification Design Constant Tensioning Line pull 1st layer

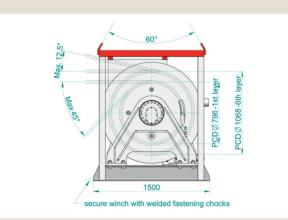
Line pull 6th layer

Line speed 1st layer

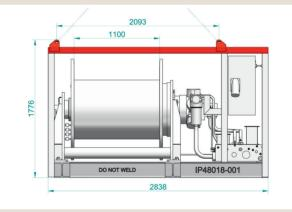
Holding force Dstc / d Drum type Drum diameter PCD Drum Width Wire capacity Drive Gearbox Required pressure Required flow Mass Wire

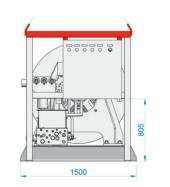
Royal IHC Hydraulically controlled 250kN maximum 125kN nominal 180kN maximum 90kN nominal 15m/min @ maximum pull 30m/min @ nominal pull (actual speed depends on available flow of hydraulic powerpack) 375kN max 23.4 Smooth 796mm 1,100mm 500m Hydraulic 2 stage planetary 300 bar 300l/min 4500kg excluding wire 34mm, connection at non-driven side, fixation on drum by clamping blocks





The technology innovator.





All rights reserved. Reproduction in any form or by any means is not allow without prior permission in writing from IHC Merwede Holding BV.

IHC Hytop BV

P.O. Box 335, 3360 AH Sliedrecht Industrieweg 30, 3361 HJ Sliedrecht The Netherlands

T +31 184 43 19 33

www.ihcmerwede.com www.ihchytop.com